

## Orchestrating Linux Containers

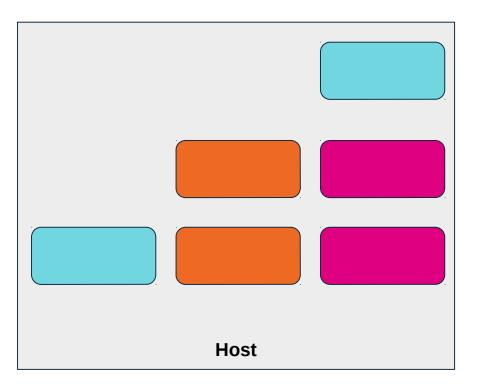
Flavio Castelli Engineering Manager fcastelli@suse.com

#### New development challenges

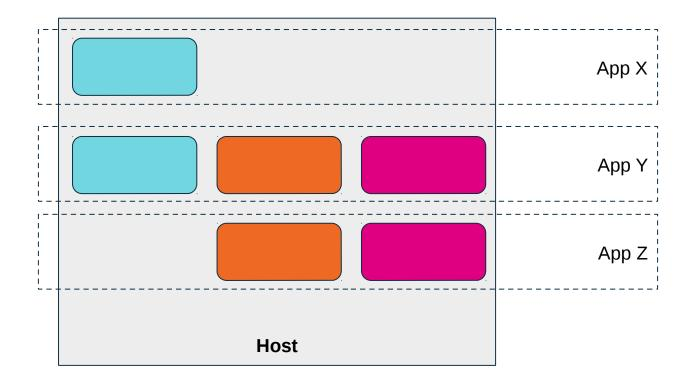
- Release early, release often
- Be flexible: react to changes quickly
- Adoption of micro services architectures
- Different cloud providers
- Higher complexity of cloud environments
- Hybrid cloud deployments
- Application super portability

# Let's talk about application containers...

### Lightweight

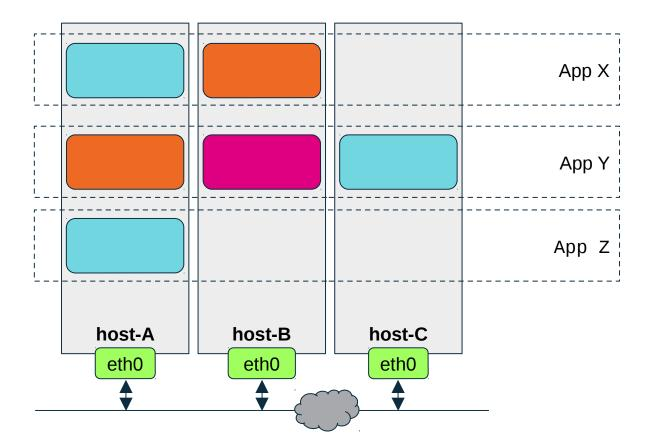


#### Composable



## **Getting serious...**

#### **Multi-host deployment**



7

#### Some of the challenges

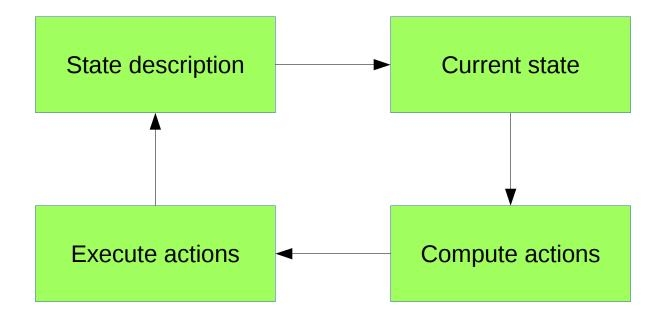
- Decide where to run each container
- Monitor nodes and containers
- Recover from failures
- Service discovery
- Expose services to external consumers
- Handle secrets (eg: credentials, certificates, keys,...)
- Handle data persistence

## **Container orchestration engines**

#### How can they help us?


- No need to find the right placement for each container
- No manual recovery from failures
- Just declare a "desired state"


#### **Desired state reconciliation**



## Manage <u>applications</u>, not machines

#### Which one?





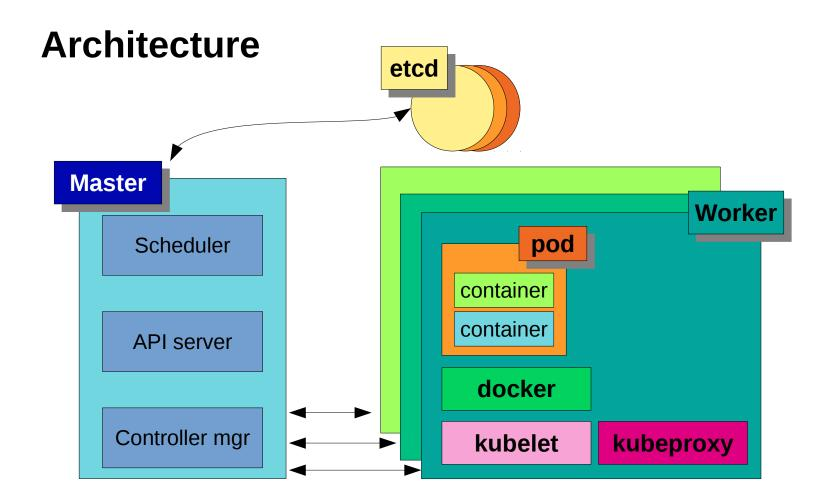
**Docker Swarm** 





#### **Kubernetes**

- Created by Google, now part of CNCF
- Solid design
- Big and active community
- Opinionated solution, has an answer to most questions



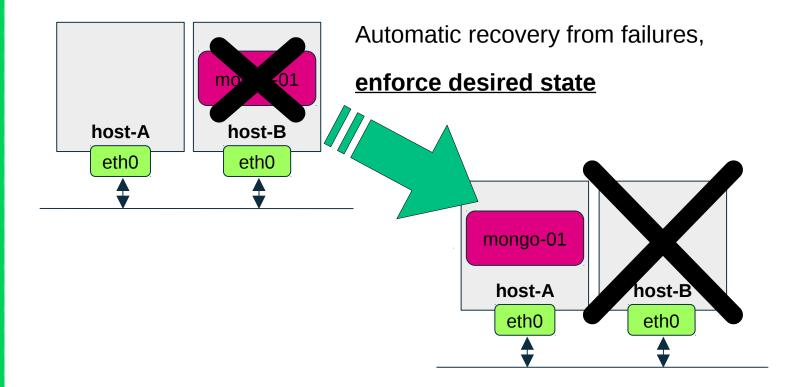
## A concrete example

#### A simple web application

- Guestbook application
- Mongodb as database
- Both running inside of dedicated containers

## **Self-healing**

#### **Challenge #1: self-healing**

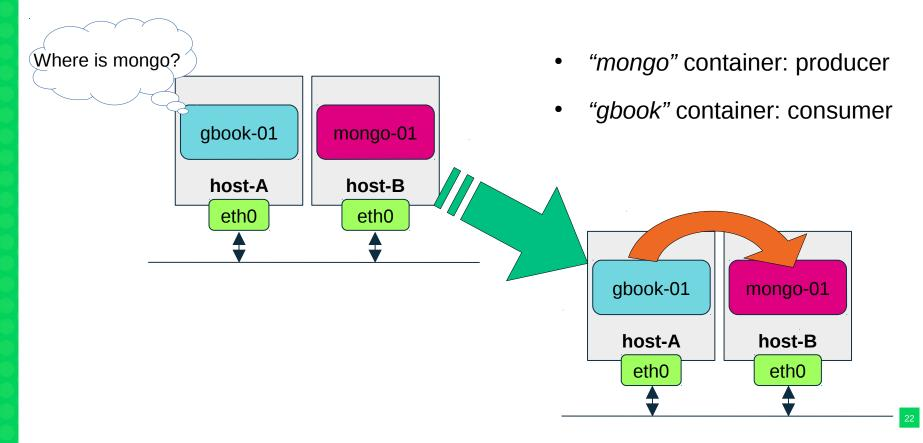


#### **Replica Set**

- Ensure that a specific number of "replicas" are running at any one time
- Recovery from failures
- Automatic scaling

## **Service discovery**

#### **Challenge #2: service discovery**



#### **Use DNS**

- Not a good solution:
  - Containers can die/be moved somewhere more often
  - Return DNS responses with a short TTL → more load on the server
  - Some clients ignore TTL  $\rightarrow$  old entries are cached

Note well:

- Docker < 1.11: updates /etc/hosts dynamically</li>
- Docker >= 1.11: integrates a DNS server

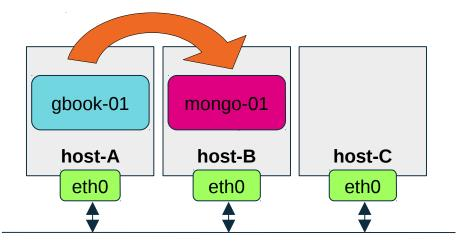
#### **Key-value store**

- Rely on a key-value store (etcd, consul, zookeeper)
- Producer register itself: IP, port #
- Orchestration engine handles this data to the consumer
- At run time either:
  - Change your application to read data straight from the k/v
  - Rely on some helper that exposes the values via environment file or configuration file

## Handing changes & multiple choices

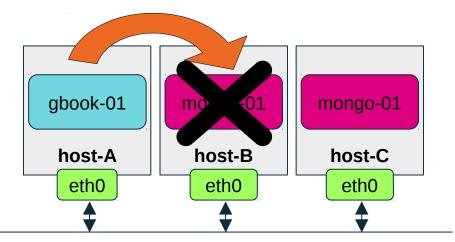
#### **Challenge #3: react to changes**

"gbook" is already connected to "mongo"



#### **Challenge #3: react to changes**

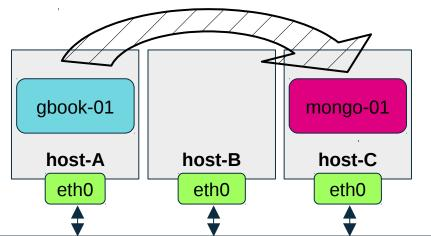
"mongo" is moved to another host  $\rightarrow$  different IP



"gbook" points to to the old location  $\rightarrow$  it's broken

#### **Challenge #3: react to changes**

The link has to be reestablished

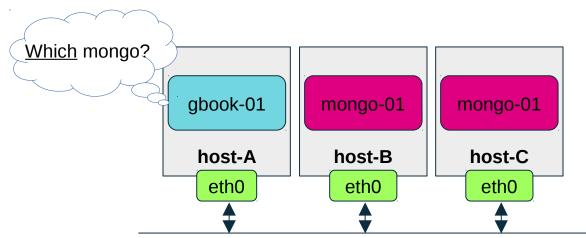


Containers can be moved at any time:

- The producer can be moved to a different host
- The consumer should keep working

#### **Challenge #4: multiple choices**

Multiple instances of the "mongo" image



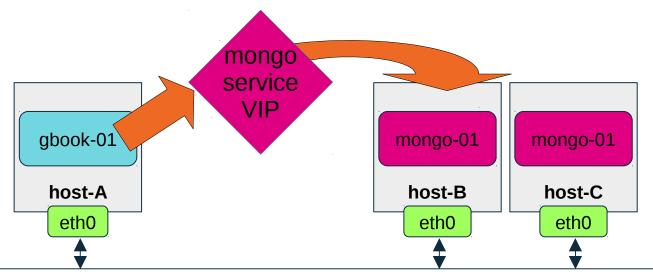
Workloads can be scaled:

- More instances of the same producer
- How to choose between all of them?

#### **DIY** solution

- Use a load balancer
- Point all the consumers to a load balancer
- Expose the producer(s) using the load balancer
- Configure the load balancer to react to changes
- → More moving parts

#### **Kubernetes services**



- Service gets a unique and stable Virtual IP Address
- VIP always points to one of the service containers
- Consumers are pointed to the VIP
- Can run in parallel to DNS for legacy applications

## **Ingress traffic**

#### **Challenge #5: publish applications**

- Your production application is running inside of a container cluster
- How to route customers' requests to these containers?
- How to react to changes (containers moved, scaling,...)?

#### Kubernetes' approach

Services can be of three different types:

- ClusterIP: virtual IP reachable only by containers inside of the cluster
- NodePort: "ClusterIP" + the service is exposed on all the nodes of the cluster on a specific port → <NodeIP>:<NodePort>
- LoadBalancer: "NodePort" + k8s allocates a load balancer using the underlying cloud provider. Then it configures it and it keep it up-to-date

#### **Ingress traffic flow** Load http://guestbook.com u balancer 8080 8080 8081 8080 8081 8081 gbook-01 blog-01 gbook-01 blog-01 host-A host-B host-C

- Load balancer picks a container host
- Traffic is handled by the internal service
- Works even when the node chosen by the load balancer is not running the container

## **Data persistence**

#### **Challenge #6: stateful containers**

- Not all applications can offload data somewhere else
- Some data should survive container death/relocation

#### **Kubernetes Volumes**

- Built into kubernetes
- They are like resources  $\rightarrow$  scheduler is aware of them
- Support different backends via dedicated drivers:
  - NFS
  - Ceph
  - Cinder

### Demo

## **Questions?**

